

GAS INSERT FIREPLACES WITH AUTOFIRE[™]

TWO DECADES OF LEGENDARY HEAT. valor

THE SCIENCE OF WARMTH[™]

We pioneered and continually improve our radiant heat technology to bring consistent, comfortable warmth to your home.

RADIANT HEAT

What makes Valor unique? We put radiant heat technology into every fire. You can feel it.

AUTOFIRE™

Pioneered by Valor, AutoFire automatically adjusts the fire for optimum efficiency and enjoyment.

EFFICIENCY

Radiant zone heating is up to 25% more efficient than central forced air systems.

REMOTE CONTROL

Adjustable flame for constant, even warmth without having to cycle the fire on and off—or leave the sofa.

SAFETY

Our fires are put through rigorous safety testing in our in-house CSA approved lab.

REALISTIC LOGS

High definition, low mass fiber ceramic logs heat up and glow quickly, radiating warmth.

COVER: G4 780M DRIFTWOOD 1000DWKV2 REFLECTIVE GLASS 787RGL 2.5" FLOATING FRONT VINTAGE IRON 790FTV

CONVECTIVE HEAT

Secondary Heat Exchanger naturally improves convective heat—without a fan.

V-CLASS BURNER

Our precision stainless steel V-Class burner creates an enhanced flame and ember glow.

NO POWER. NO PROBLEM.

Valor fireplaces heat without electricity—even in a power failure.

CERAMIC GLASS

Durable and robust ceramic glass improves radiant performance.

SUPERIOR ALUMINIZED STEEL

Aerodynamic aluminized steel firebox handles high temperatures, delivering efficient radiant warmth.

Please Note: Printed images may vary from actual product. All product information is accurate at time of printing and is subject to change. For more information, visit <u>valorfireplaces.com</u>

PROUDLY MADE

INSERT GAS FIREPLACES

Old wood fireplaces are highly inefficient heaters. Replace yours with a gas insert for an air-sealed, energy efficient and easy-to-use source of home comfort.

> G4 780M BIRCH 1000BLKV2 REFLECTIVE GLASS LINER 787RGL 4" VINTAGE IRON FLOATING FRONT 792FTV

1 LOGS

We design all our expertly crafted logs as realistic-looking as possible, and engineer them to harness radiant heat from the flames and glowing embers.






TRADITIONAL LOGS



DRIFTWOOD



The G3.5 and G4 fire beds may have slight differences in appearance. To view them separately, go to <u>valorfireplaces.com</u>



PEBBLE BEACH DRIFTWOOD



MURANO GLASS

To see in person, visit your local Valor dealer. Or scan the code for photos and videos of the fuel beds:



TIP

Liners can appear quite different with the fire on compared to a natural light setting.

> G3.5 700M BIRCH 700BLK FLUTED BLACK LINER 707FBL EDGEMONT BRONZE FRONT 721EDZ EDGEMONT 3-SIDED BACKING PLATE 717BPB

2 LINERS

Choose a firebox liner to complement the logs and front style you select as well as the surround of your current fireplace.

17 222

Please note the tint of the ceramic glass window can warm the liner colors, especially when the fire is on. If possible, visit your local Valor dealer to see a sample in person. FLUTED BLACK





REFLECTIVE GLASS



LEDGESTONE



BRICK







Select a front that suits your home and style. Your dealer can help you choose, if necessary, a backing plate to complement your front that fits your installation. For more images, visit valorfireplaces.com/gas-fireplace-inserts

EDGEMONT FRONTS

Edgemont fronts are slightly offset from the required backing plate.



CRAFTSMAN PEWTER



CRAFTSMAN BRONZE



CRAFTSMAN CHAMPAGNE BRASS



BRUSHED NICKEL



BRONZE



VINTAGE IRON (G3.5 ONLY)



FLOATING



Floating fronts sit proud by 1½" of the wall or the optional backing plate.



4-SIDED BLACK 5" ALSO AS 3-SIDED (G3.5 ONLY)



4-SIDED VINTAGE IRON 5" ALSO AS 3-SIDED



3-SIDED BRONZE 5"

G4 SQUARE Square fronts are 1³/₄ deep.





SQUARE BLACK 5.75" ALSO IN VINTAGE IRON

VINTAGE IRON 2.5" (G4 ONLY)

G4 780M DRIFTWOOD 1000DWKV2 LEDGESTONE 786LSLV3 FLOATING 4-SIDED FRONT 798FFV

4 FINISHES

You can see the craftsmanship in our fronts. Made of steel and then powder-coated, or plated with an artisan touch—both offer durable, long-lasting finishes. If possible, visit your local Valor dealer to see a finish in person.

EDGEMONT CRAFTSMAN FRONTS


CHAMPAGNE BRASS






PEWTER





BLACK







BRONZE



BRUSHED NICKEL



G4 780M DRIFTWOOD 1000DWKV2 REFLECTIVE GLASS LINER 787RGL EDGEMONT NICKEL FRONT 799EDFN EDGEMONT BACKING PLATE 717BPBF

REMOTE CONTROL

VALOR REMOTE—STANDARD

Every Valor fireplace comes with a remote. Your remote lets you select, adjust or program your desired temperature—the fire automatically adjusts to maintain the temperature of the room. Your remote even allows you to turn your pilot light on or off from the comfort of your sofa. To find out more about the G4 remote, visit SE.

alormax

valorfireplaces.com/remote



We use recognized government testing methods to determine our energy efficiencies, and ensure our products perform in your home as rated.

FUEL BTU/HR

	MODEL	FUEL	MAX. INPUT	MIN. INPUT	MAX. OUT*
<u>G3.5</u>	700M	natural gas	26,000	13,000	20,933
	700IVI	propane	26,000	11,000	20,933
	700X	NG/PG	24,000	13,000	17,825
<u>G4</u>	780M	NG/PG	28,000	14,000	20,993
	785Y	natural gas	28,000	15,000	20,664
		propane	26,000	13,000	19,344




 * EnerGuide Ratings and Outputs have been determined without a fan/blower, using the CSA P4.1-15 test method.
 Certified to ANSI Z21.88/ CSA 2.33 Vented Gas Fireplace Heater American National Standard. CGA — 2.17-91 Gas Fired

Appliances for use at High Altitudes.

Find out more at valorfireplaces.com/efficiency

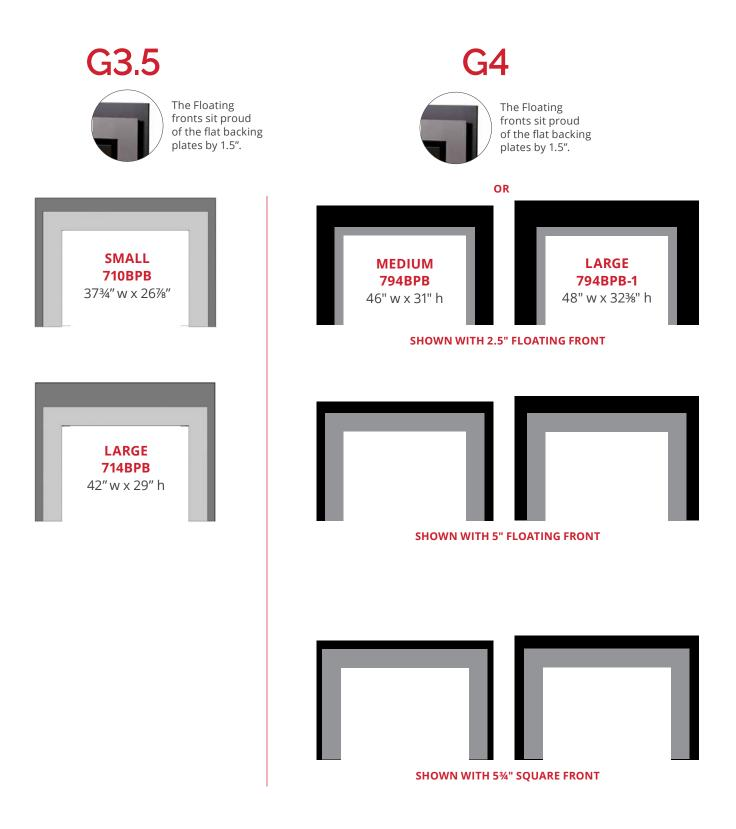
EDGEMONT BACKING PLATES

All Edgemont fronts, including Craftsman, require Edgemont backing plates, available in 3 and 4-sided styles and different thicknesses. The fronts are slightly offset from the backing plate. See below.

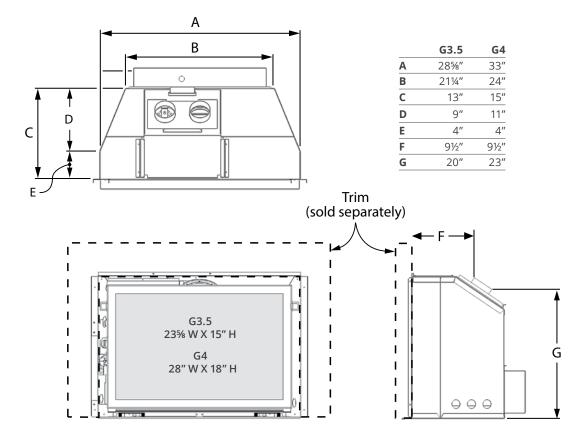


BACKING PLATES FOR FLOATING FRONTS

The flat backing plates below are .5" thick and pair with 3-sided Floating fronts. The G3.5 backing plates may also be used with G3.5 Edgemont backing plates to cover a larger opening.



DIMENSIONS

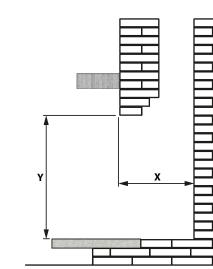


MINIMUM CAVITY DIMENSIONS

*Minimum fireplace opening

G3.5	WITH ALL BACKING PLATES EXCEPT 717BPBF	WITH 717BPBF (FLAT PLATE)
depth (X)	13½"	141⁄2″
depth (X) with fan	16½"	17½″
height (Y)	201⁄2″	22%"
width* (not shown)	28%"	30%"

ALL BACKING PLATES EXCEPT EDGEMONT			
standard install	w/ leveling platform	w/ fan	
15½"	16″	18½″	
23¼″	23¼″	23¼″	
33¼″	33¼″	33¼″	
	EXC standard install 15½" 23¼"	EXCEPT EDGEMOstandardw/ leveling platform15½"16"23¼"23¼"	



Note: Raise the G3.5 appliance by 2%" when using the 719BPB 4-Sided Backing Plate as the plate extends below the bottom of appliance.
G4 Edgemont trims—799 and 784—require a larger and deeper cavity. See manual.







Designed and manufactured by Miles Industries Ltd. Copyright Miles Industries Ltd. 2023

WITH EDGEMONT

TRIM

w/ fan

19¾″

23¾″

35¾″

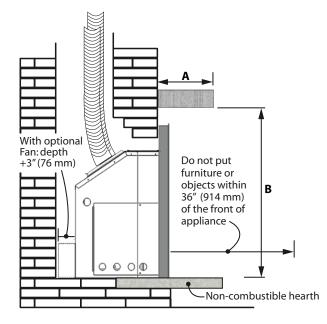
no fan

16¾"

23¼″

35¾"

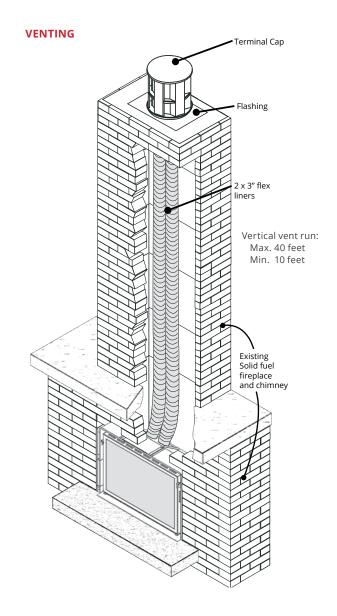
MANTEL CLEARANCES



0 - 6"	8″	10″	12″
33"	35″	37″	39"
1″	4″	8″	14″
	33"	33" 35"	33" 35" 37"

Mantel Height B*	34″	36″	38″	40"		
* Measured from underside of mantel to finished hearth						

* Measured from underside of mantel to finished hearth or surface that unit sits on.



ALWAYS REFER TO THE MANUAL				
FOR COMPLETE A	ND ACCURATE			
INSTALLATION IN	STRUCTIONS.			
G3.5	G3.5			
HOMEOWNER	INSTALLER			
IN CASE				
G4	G4			
HOMEOWNER	INSTALLER			
	NAME -			



OPTIONS

DIRECT VENT	<u>G3.5</u>	<u>G4</u>
V-Class Stainless Steel Burner: Natural Gas or Propane	700M	780M
Ceramic Burner: Natural Gas or Propane	700X	785Y
FUEL BED		

V-Class Birch700BLK1000BLKV2V-Class Traditional logs700LSK1000LSKV2V-Class Driftwood700DWK1000DWKV2Pebble Beach Driftwood700XDWK1101DWKMurano Glass700XDGM785XDGM

2 LINER

Ledgestone	705LSLV3	786LSLV3
Fluted Black	707FBL	788FBLV2
Reflective Glass	706RGL	787RGL
Red Brick	708VRL	789VRLV2

3 FRONT

EDGEMONT

Brushed Nickel	721EDN	799EDFN
Vintage Iron	721EDV	
Bronze	721EDZ	799EDFZ
Craftsman Champagne Brass	716ECCB	784ECCB
Craftsman Pewter	716ECPW	784ECPW
Craftsman Bronze	716ECBR	784ECBR

FLOATING, 3-SIDED

Vintage Iron 2.5"		790FTV
Black	709FTB	
Vintage Iron	709FTV	792FTV
Bronze	709FTZ	792FTZ

FLOATING, 4-SIDED

		7046714		
SQUARE, 3-SIDED, 5.75"				
Vintage Iron	713FFV	798FFV		
Black	713FFB			

Vintage Iron	791STV	
Black	791STB	

RISER

 \bigcirc

Black, small	725RTB		40"w x 2½"h	
Black, large	793RTB	793RTB	46¼"w x 2½"h	Risers fit
Vintage Iron, large	793RTV	793RTV	46¼"w x 2½"h	backing p

CHOOSE A BACKING PLATE:

REQUIRED EDGEMONT BACKING PLATE

3-SIDED				
717BPB	(G3.5)		4-SIDED	
717BPBF	(G3.5)			
799BPB-1	(G4)	or	719BPB 799BPB-4S	(G3.5)
799BPB-3	(G4)		/99666-45	(G4)
799BPB-2	(G4)			

OPTIONAL FLOATING BACKING PLATE

			Use th
3-SIDED, SMALL		3-SIDED, LARGE	backir
710BPB (G3.5)	or	714BPB (G3.5)	G3.5 b
794BPB (G4)		794BPB-1 (G4)	717BP
			larger

Use these G3.5 backing plates with G3.5 backing plate 717BPB to cover larger openings.

+

+

This product can expose you to chemicals including Benzene, which is known to the State of California to cause cancer and birth defects or other reproductive harm. For more information go to www.P65Warnings.ca.gov

Note: Natural gas, in its original state, contains Benzene.

Risers fit specific fronts and backing plates. See manual.

G3.5 700X PEBBLE BEACH DRIFTWOOD 700XDWK FLUTED BLACK LINER 707FBL EDGEMONT VINTAGE IRON FRONT 721EDV FLOATING 4-SIDED BACKING PLATE 719BPB

valorfireplaces.com